

INSTALLATION INSTRUCTIONS



SINCE 1932

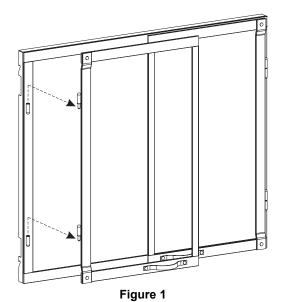
DECORATIVE FIREPLACE DOOR:

DDF36CCPD-1 FOR USE ON DVCT36 SERIES FIREPLACES

DDF40CPD-1 FOR USE ON DVCT40 SERIES FIREPLACES

NOTE: Remove any fasteners securing the doors to the frame before installation (if applicable).

1. Lift and remove both doors from the frame. See Figure 1.



 Hang the decorative frame onto the glass frame over the barrier screen so the notches hang on the four screws. See Figure 2.

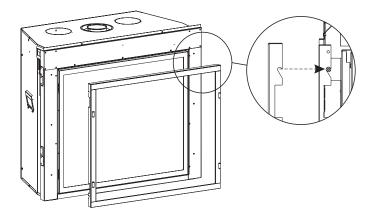
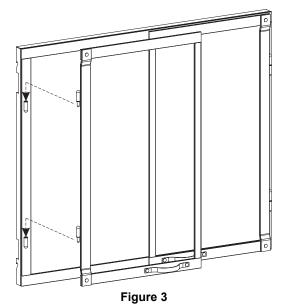


Figure 2

3. Reattach doors removed in Step 1. **See Figure 3.**



i igaio 2